



Candidate Guide for Online Assessments



The system requirements to attempt a test on Mettl platform is mentioned as follows -

S.No.	Requirement	Description	
1	Network	Candidates must have a stable internet connection at their end with proper speed. A proxy for this is if they can login into their email accounts without difficulty. Upload Speed: Minimum speed => 512 kbps	
2	Supported Browsers	We support the following browsers:	
		Browser	For (Proctored test)
		Chrome version	63 and above
		Firefox version	52 and above
		Mettl Proctored Assessments are not supported on Edge browsers.	

Launch Test in Chrome and Firefox browser





Launch Test

Launching the Test on Google Chrome Browser

Your test will start in a separate window, click on launch test to launch the test



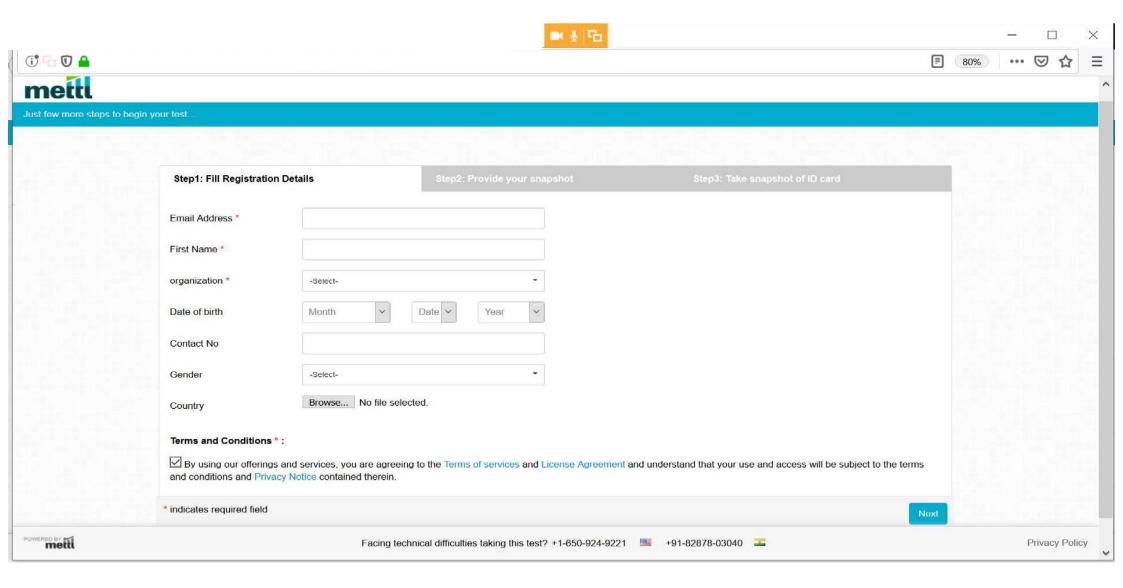
Launch Test

Launching the Test on Mozilla Firefox Browser

Your test will start in a separate window, click on launch test to launch the test Test Window Facing technical difficulties taking this test? call +1-650-924-9221 (USA) , +91-82878-03940 (India)

Register for the Test

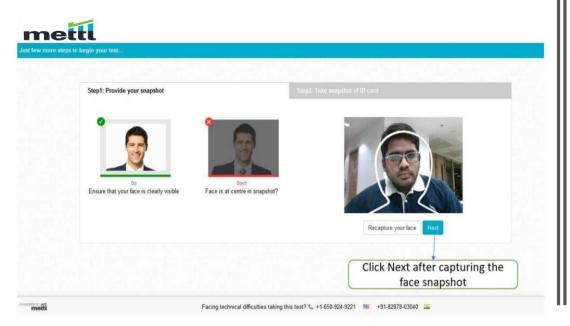


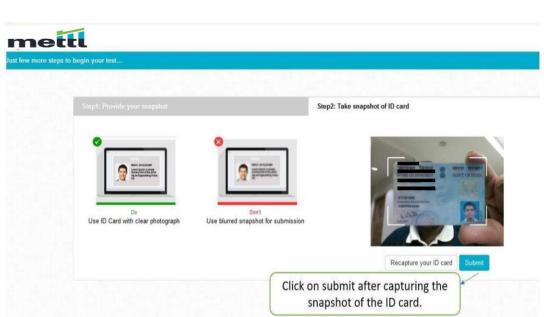


Except Email Address and First Name, the other fields would vary as per the requirement of the administrator of your test. This is just a sample.

Authorization Process







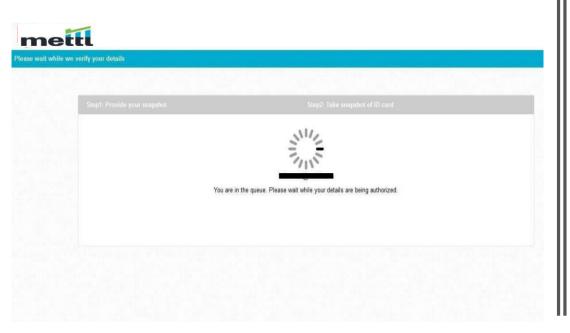
After clicking on next, Candidates will be redirected to the page, where the candidates need to provide a snapshot of their face and ID card one by one.

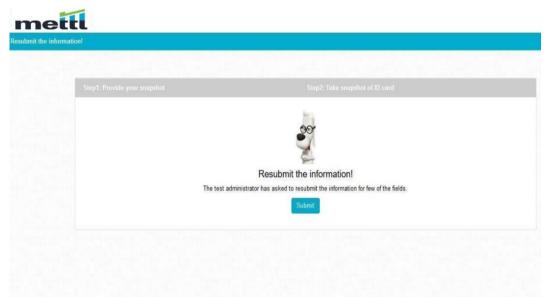
In step 1 the candidates must capture their face snapshot and click on Next. In step 2 candidates must capture the snapshot of their ID card.

Please make sure while clicking the picture that there is enough lighting in the room so that the id card is captured properly. Kindly click the picture in the outline provided. Please review the picture, once clicked. Once the ID card has been captured, click on the Submit button.

Authorization Process







Once the Candidates submit their face snapshot and ID card snapshot, they will be prompted with a on screen message, "You are in the queue."

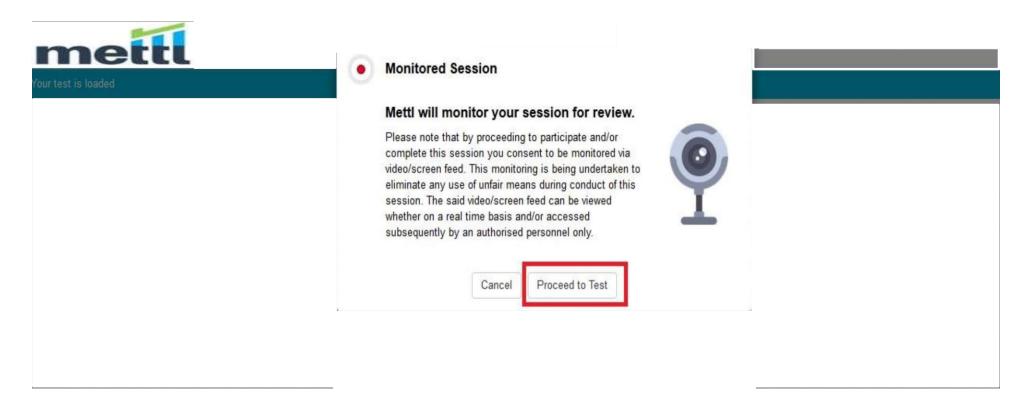
Please wait while your details are being authorized"

It takes around 2-3 minutes for the authorizer to authorize one request, the candidates may have to wait for some time to get themselves authorized and proceed with the test.

In case the details (Face/ ID Card snapshot) submitted by the candidate are not clear, the candidates will be asked to resubmit the details. The candidates will get the resubmission request on the screen, where they need to click on the "Submit" button and resubmit the required details.



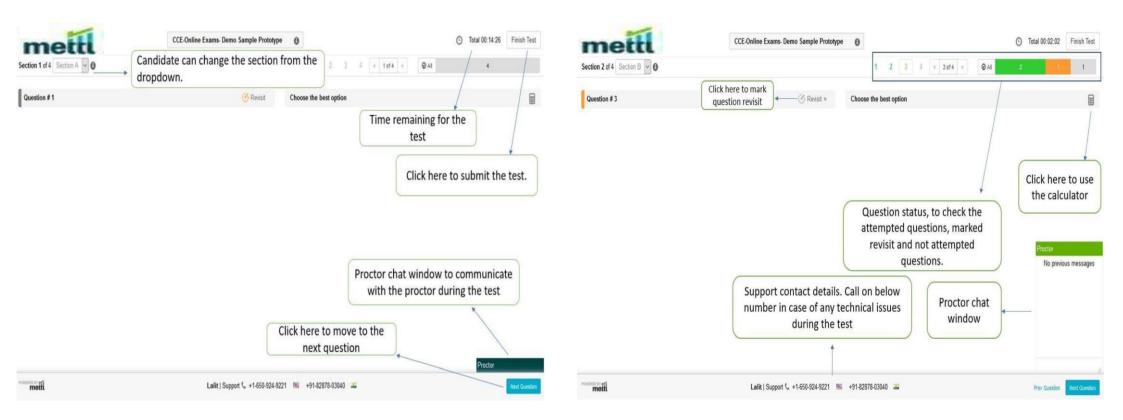




• Once the candidate details gets authorized then on the next page the candidates will be shown a pop-up stating that their test session will be monitored. The candidate will have to give their approval to start the test, else the test will not get started. To start the test click on **Proceed to Test.**

Test Experience



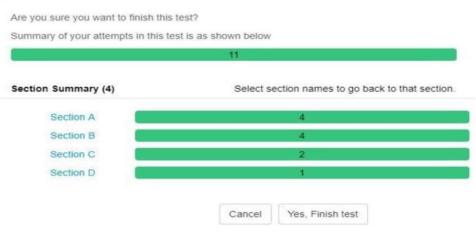


• Post successful Authorization candidates can start the respective test, the above image will help candidates understand the different tabs and their usage available on the assessment dashboard.

Test Experience









Finishing your test here. Please do not close this window.

- Once a candidates completes the test and decides to submit, he/she can
 do so by clicking on the 'Finish Test' tab at the top right corner of the
 screen.
 - After clicking on 'Finish Test', candidates are guided to a 'Test Summary' page. Candidates are supposed to review all the details and either go back by clicking on 'Cancel' or proceed to submit by clicking on 'Yes, Finish Test'.
- After the candidates clicks on 'Yes, Finish Test', the following screen is displayed. We are making sure that all your responses are being saved securely on our servers for processing. This process completes in 15 seconds; hence candidates are requested to wait for stipulated time for proper submission.

For further query, or in case of any technical difficulty while attempting the test, candidates are requested to reach Support Desk on the mentioned coordinates:

Call - +91 828 780 3040

Email - support@mettl.com